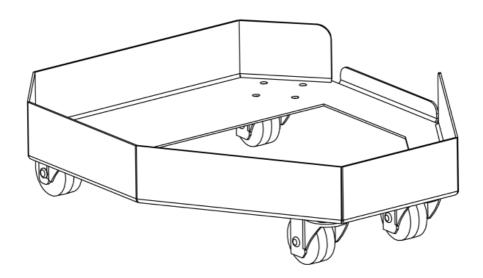
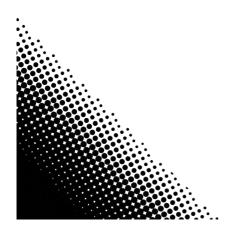
NIMBUS CART

Quick Reference Guide







About This The Nimbus™ Cart Quick Reference Guide (QRG) has basic product **Guide** information such as mounting, menu options, and DMX values. Download the User Manual from www.chauvetlighting.com for more details.

Disclaimer The information and specifications contained in this QRG are subject to change without notice.

Safety Notes These Safety Notes include important information about installation, use, and maintenance.

- This product is not intended for permanent installation.
- Make sure there are no flammable materials close to the NimbusTM while operating.
- Do not touch the NimbusTM housing when operating because it may be very hot.
- Do not mount the NimbusTM on a flammable surface (linoleum, carpet, wood, paper, carton, plastic, etc.)
- The NimbusTM, especially the nozzle, is very hot during operation and it remains hot for a long time after operation has stopped.



- The fog exits the nozzle at a very high temperature. Keep a minimum distance of 6.5 ft (2 m) from the nozzle to the nearest object.
- Do not use in a very confined space (e.g. a room less than 10 square feet.) Make sure the room is well-ventilated before beginning usage.
- Dry ice should never be stored in a sealed container that can lead to a pressure build-up and a risk of an explosion.
- Take care when walking around the Nimbus as condensation can form and leave surrounding surfaces slick with moisture. Check surfaces often for moisture and dry completely.
- · Not for space heating purposes.
- DO NOT touch this product when it is operating because it may be hot.

Contact Outside the U.S., United Kingdom, or Ireland, contact your distributor to request support or return a product. Visit www.chauvetlighting.com for contact information.

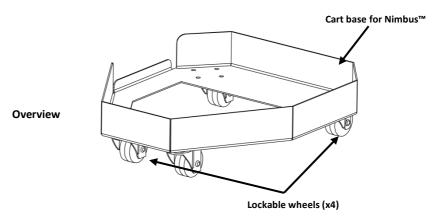
What Is • NimbusTM Cart

• Quick Reference Guide

Included • Warranty Card

To Begin Unpack your Nimbus™ Cart and make sure you have received all parts in good condition. If the box or contents appear damaged, notify the carrier immediately, not CHAUVET®.

Description The NimbusTM Cart is a rolling cart especially designed for the NimbusTM dry ice machine.



To Use To use the NimbusTM Cart:

- 1. Set the empty NimbusTM on the cart so that it is seated properly.
- 2. Lock the wheels down with the attached clips. Be careful not to get fingers caught in the wheels during this process.
- Fill your NimbusTM and roll across level surfaces to avoid spillage as water inside will be very hot. Take extra care to avoid bumping into cables as the hot water inside the NimbusTM can splash.

General Information Address: 5200 NW 108th Avenue

Sunrise, FL 33351 Voice: 954-577-4455 Fax: 954-929-5560 Toll free: 800-762-1084

U.S. Technical Support

Voice: 954-577-4455 (Press 4) Fax: (954) 756-8015 Email: tech@chauvetlighting.com

World Wide Web

www.chauvetlighting.com

United Kingdom and Ireland CHAUVET® Europe Ltd.

General Information

Address: Unit 1C Brookhill Road Industrial Estate Pinxton, Nottingham, UK

NG16 6NT +44 (0)1773 511115 +44 (0)1773 511110

Fax: **U.K. Technical Support**

uktech@chauvetlighting.com Email:

World Wide Web

Voice:

www.chauvetlighting.co.uk

Nimbus™ Cart QRG – Rev. 1 © Copyright 2012 CHAUVET® All rights reserved. Printed in the P. R. C.